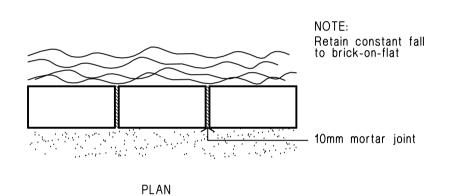
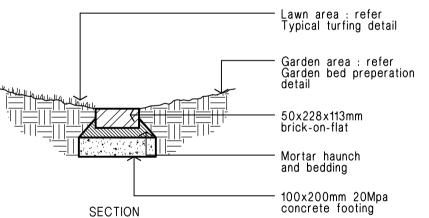


45 litre Tree planting Detail. Not.To.Scale.





Brick garden edge

Detail.

AMENDMENT DATE ISSUE + RAY FUGGLE ASSOCIATES landscape architects email: RAY@fuggle.net.au m 0412 294 712 landscape architects abn 76 003 773 939 PROPOSED CO-LIVING DEVELOPMENT No. 143-145 Highland Avenue, YAGOŎNA Client:

LANDSCAPE PLAN

22/07/24 🔳 HK _■ 1:100 @ A1 ■



Excavate / grade all areas to be turfed to 120mm below required finished levels. Do not excavate within 1500mm of the trunk of any existing tree to be retained. Ensure that all surface water runoff is directed towards inlet pits, kerbs etc., and away from buildings. Ensure that no ponding will occur. Rip the subgrade to 150mm. Install 100mm depth of imported topsoil. Just prior to spreading the turf, spread "Shirley's No. 17 lawn fertilizer" over the topsoil at the recommended rate. Lay "Kikuyu" turf rolls closely butted. Fill and small gaps with topsoil. Water thoroughly.



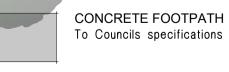
BRICK GARDEN EDGING

Lay a single coarse of paving bricks in a mortar haunch (200mm wide and 100mm deep). The edges are to be laid in even curves and straight lines as shown on the plan. Where tight curves are shown use half bricks to show a more even curve. The top of the edges to finish flush with the adjacent turf and mulch levels.



LINE OF AWNING OVER

PROPOSED STREET TREE PLANTING 100 litre size Pyrus Chanticleer



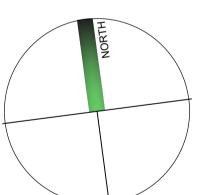
Ensure that the mass planting areas have been excavated to 300mm below finished levels. Rip to a further depth of 150mm. Supply and install 300mm soil mix. Soil mix to comprise of one part approved compost to three parts topsoil. Topsoil shall be either imported topsoil or stockpiled site topsoil (if suitable ie: No clay). Install 75mm depth of selected mulch.

maintenance:

All landscape works are to be maintained for a period of three months from the date of practical completion. This includes all watering, weeding, spraying and re-mulching necessary to achieve vigorous growth. Any defects which arise during this period are to be rectified immediately. Any plants or areas of turf which fail during this period are to be replaced at no additional cost.

All planting areas on the landscape plan are to be covered by a fully automatic drip irrigation system. All pipework is to be PVC to satisfy AS 1477. All installation is to satisfy the Sydney Water Code and AS 3500. The system is to be installed by a suitable licenced contractor. All equipment and workmanship is to be guaranteed for a minimum period of 12 months.

For all fencing types and materials refer to the Architects plans.

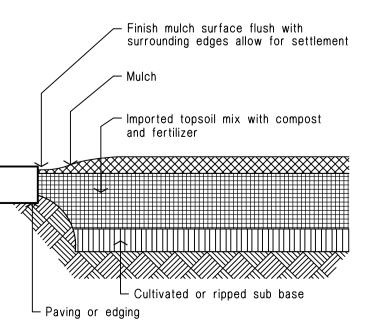


Code	Latin Name (Common Name - Mature Height)	Qty	Size	Stake
Trees				
0	Olea europa (European olive - 3m)	2	100 litr	e yes
Р	Pyrus calleryana 'Chanticleer' (Callery Pear - 10m)	7	100 litr	-
R	Acer Rubrum (Red maple - 9m)	2	45 litre	yes yes
W	Waterhausia floribunda (Waterhausia - 10m)	1	45 litre	yes

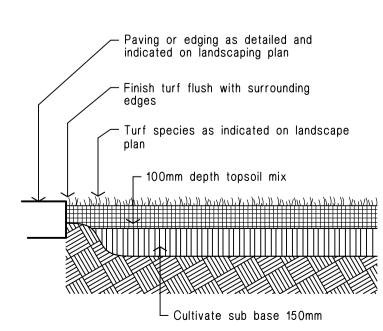
Aa Bsl	Asplenium australasicum (Birds nest fern - 1m) Blechnum 'Silver lady' (Water fern - 0.7m)	10 4	5 litre 5 litre	-
Се	Chamaedorea elegans (Parlour palm - 2m)	5	5 litre	-
Су	Cyathea cooperi (Tree fern - 2m)	1	15 litre	yes
Cyr	Cycas revoluta (Cycad - 1.5m)	6	5 litre	-
Hyl	Hymenosporum flavum 'Lushious' (Native frangipani - 0.5m)	7	5 litre	-
Рx	Phillodendron xanadu (Dwarf phillodendron - 0.5m)	187	5 litre	-
Rsm	Raphiolepis 'Snow maidens' (Indian hawthorne - 0.75m)	39	5 litre	-
Re	Raphis excelsa (Parlour palm - 1.5m)	2	5 litre	-
Sre	Syzygium australe 'Resilience' (Lilly Pilly - 3m)	18	5 litre	-

■ Groundcovers

Cm Clivea miniata (Kaffir lilly – 0.5m)	36	150mm pot
Lrg Liriope 'Evergreen Giant' (Giant liriop	ne - 0.5m) 36	150mm pot



Ground preparation Planting area using imported topsoil **Detail.** Not.To.Scale.



-Dish mulch to base of plant

-Cultivate subgrade to 150mm

7///

Detail. Not.To.Scale.

Planting in garden beds

Install plant flush with existing

-Backfill hole with cultivated planting area

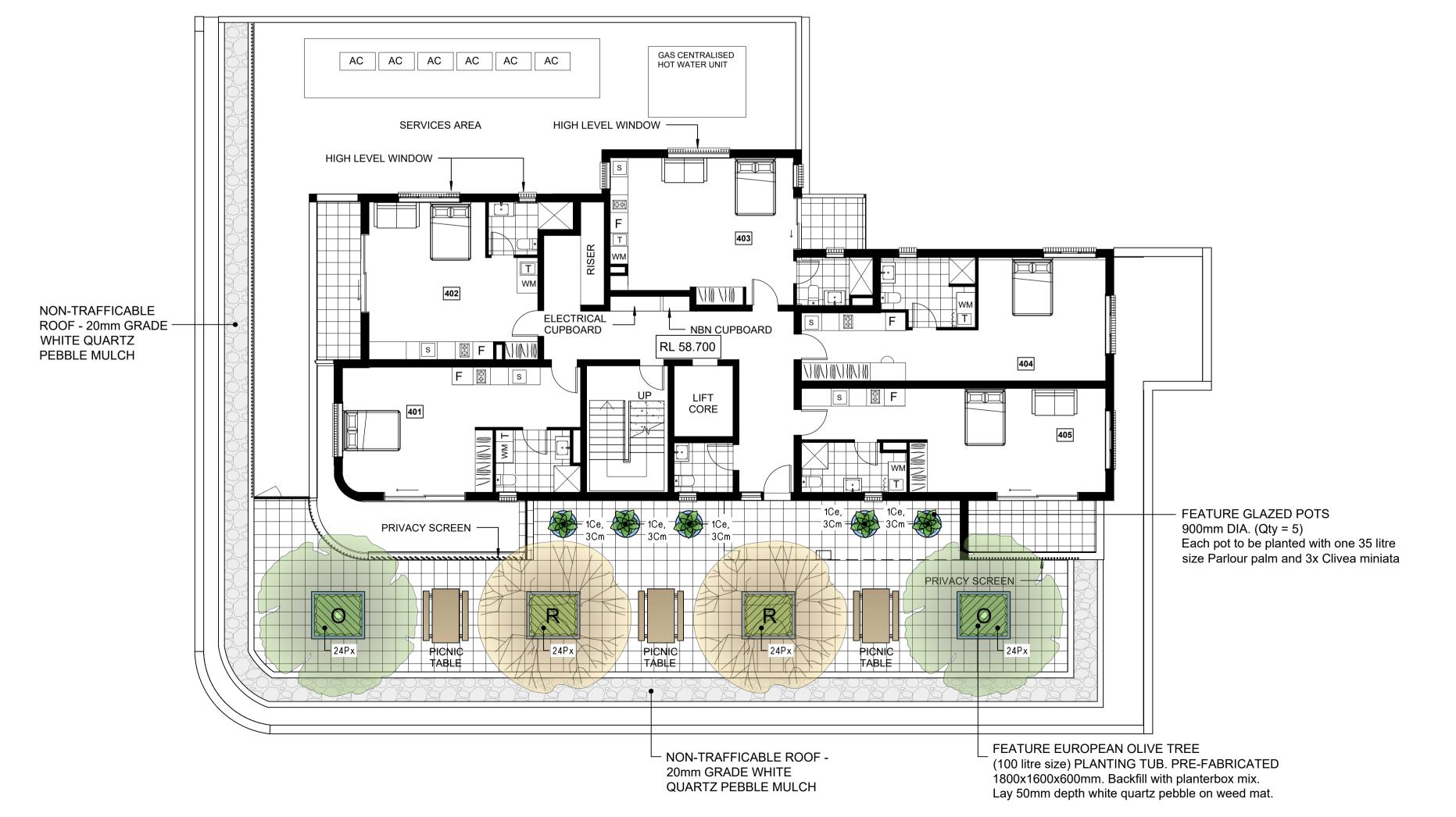
Excavate planting hole 100mm deeper & 200mm wider than rootball

Ground preparation Grassed area: turf using imported topsoil Detail. Not.To.Scale.

CO-LIVING LEVEL 1



CO-LIVING LEVEL 4





LEGEND



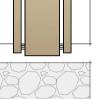
PRE-FABRICATED PLANTING TROUGHS (qty = 13) 1200 long x 600 wide x 600 deep



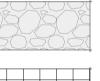
FEATURE EUROPEAN OLIVE TREE (qty = 5)
(100 litre size) PLANTING TUB. PRE-FABRICATED 1800x1600x600mm. Backfill with planterbox mix. Lay 50mm depth white quartz pebble on weed mat.



FEATURE GLAZED POTS 900mm DIA. (Qty = 13)
Each pot to be planted with one 35 litre size Parlour palm and 3x Clivea miniata



SELECTED PICNIC TABLES (qty = 6)



20mm GRADE WHITE QUARTZ PEBBLE MULCH



TILED FINISH (Refer to Architects plans for details)

maintenanc


All landscape works are to be maintained for a period of three months from the date of practical completion. This includes all watering, weeding, spraying and re-mulching necessary to achieve vigorous growth. Any defects which arise during this period are to be rectified immediately. Any plants or areas of turf which fail during this period are to be replaced at no additional cost.

rigation:

All planting areas on the landscape plan are to be covered by a fully automatic drip irrigation system. All pipework is to be PVC to satisfy AS 1477. All installation is to satisfy the Sydney Water Code and AS 3500. The system is to be installed by a suitable licenced contractor. All equipment and workmanship is to be guaranteed for a minimum period of 12 months.

fencing:

For all fencing types and materials refer to the Architects plans.



PROPOSED CO-LIVING DEVELOPMENT

No. 143-145 Highland Avenue, YAGOONA

Client:

Drawing Title:

LANDSCAPE PLAN

issue:	DA ∎ ^{date:}	22/07/24	issue no:	
file name:	7	c:\ -	drawing No:	
drawn:	HK _∎ scale:	:100 @ A1	1 00/0	
checked:	RF ∎ project	^{No:} 4886a ■	L-02/2	